

Exhaust gas cleaning system

SOx Scrubber



Features a compact and lightweight cyclone design with low pressure loss.

Regulations on emissions of sulfur oxide (SOx) and particulate matter (PM) in exhaust gas are being gradually strengthened by the International Maritime Organization (IMO)*

Although ships need to use low sulfur fuel oil to comply with the regulations, operators have been concerned that price differences between conventional high sulfur fuel oil and low sulfur fuel oil will increase their operating costs.

With the recognition of exhaust gas cleaning systems (EGCS) by the IMO, these systems are accepted as equivalent measures for reducing emissions and they enable the continued use of high sulfur fuel oil.

*1 MARPOL 73/78 (International Convention for the Prevention of Pollution from Ships, 1973, 1978), Amended Annex VI: Prevention of Air Pollution from Ships.

SOx Scrubber Product Introduction Movie

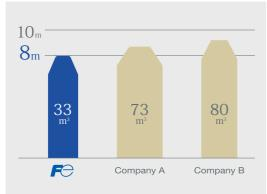
Read the QR code with the barcode reader on your smartphone or tablet. See also from the following URL. https://goo.gl/hoqKd4



Compact design

The world's smallest commercial scrubber.*2 Easy to install on new ship builds as well as for retrofitting of existing ships.

*2 12 MW class, as of 2018 *According to our research







High desulfurization efficiency

The world's first SOx scrubber with a cyclone design. The highly diffused spray of wash water inside the unit increases the area and time of contact between the exhaust gas and water.



Fuji Electric has been granted a patent for the technology used for this product. US 9770690 B2 KR 101570466 B1



PATENT Public number EP 2905062 A1

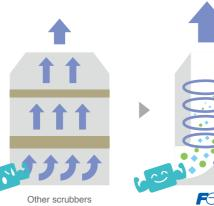






Low Pressure Loss

The cyclone design features a simple structure that uses only spray nozzles inside the SOx scrubber





Laser gas analyzer for ship scrubbers (SO₂/CO₂)

Innovative laser technology surpasses many performances of traditional infrared ray gas analysis. Its stable measurement with almost no drift allows to be free from frequent calibration and gas cylinder reservation on board. In addition, maintenance costs are less than half of those required when using conventional analyzers. This lightweight and compact unit can be installed easily without taking care of heating tube.

■ Features

- Occupying less space gives it a major advantage with easy installability
- •Stable performance & longer maintenance cycle

■Specifications

Dimensions

(WxDxH) mm: Extraction unit

(400(W)×300(H)×323.4(D) mm) *Depth varies with diameters of the stack

Detection unit (330(W)×880(H)×255(D) mm) Interface box (500(W)×400(H)×166(D) mm)

Weight Extraction unit (About 18 kg) Detection unit (About 30 kg)

Interface box (About 20 kg)

●Performance: Accuracy: ±2% of reading or 0.3% FS,

whichever is greater

Precision: ±1% FS or less in 2.5 times standard deviation of 10 repeat responses Drift: Less than ±2.0% FS per 6 months Calibration: whenever necessary

Standard

certifications: Maritime certifications and EGCS

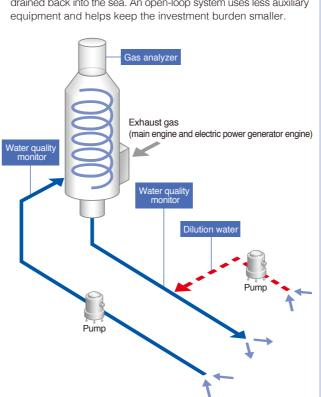
conformity assessments Class NK and DNV-GL





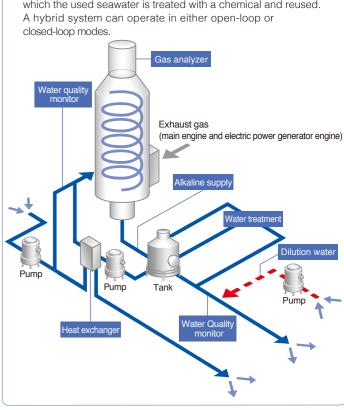
Open-loop system

While the ship is underway on the ocean, an open-loop system is operated in which seawater is pumped in for use and can be drained back into the sea. An open-loop system uses less auxiliary



Hybrid system (Open-loop and closed-loop switchover)

When the ship is in a drainage-regulated area such as in coastal regions or rivers, the system is operated in closed-loop mode in which the used seawater is treated with a chemical and reused. A hybrid system can operate in either open-loop or



Option for US-VGP

System Design

		Size $[\phi \times H]$ (A \times B)	Dry Weight
up to 8 MW	S	2.0×7.0 m	5000 kg
up to 12 MW	М	2.3×8.0 m	6000 kg
up to 16 MW	L	2.7×9.2 m	7000 kg
up to 18 MW	2L	2.9×11.5 m	_
up to 24 MW	XL	3.1×14.0 m	_

^{*} Sizes may change depending on design conditions.



Global Network



Note: Expansion planned for 2020 and after.

Supported THE NIPPON FOUNDATION FOUNDATION



Gate City Ohsaki, East Tower, 11-2, Osaki 1-chome, Shinagawa-ku, Tokyo 141-0032, Japan Tel: +81-3-5435-7038

Internet address: www.fujielectric.com

^{*} Multi-inlet (main engine + auxiliary engine) support is possible.